

See discussions, stats, and author profiles for this publication at: https://www.researchgate.net/publication/299425544

Intracavity-Pumped, Cascaded AgGaSe2 Optical Parametric Oscillator Tunable up to 18 µm

CONFERENCE PAPER · MARCH 2016

DOI: 10.1364/MICS.2016.MS4C.4

reads 43

7 AUTHORS, INCLUDING:



Georgi Marchev

49 PUBLICATIONS 288 CITATIONS

SEE PROFILE



Andrius Zukauskas KTH Royal Institute of Technology 38 PUBLICATIONS 90 CITATIONS

SEE PROFILE



Dmitry Kolker Novosibirsk State Technical University

36 PUBLICATIONS 145 CITATIONS

SEE PROFILE



Nadezhda Kostyukova Novosibirsk State Technical University 14 PUBLICATIONS 4 CITATIONS

SEE PROFILE

Intracavity-Pumped, Cascaded AgGaSe₂ Optical Parametric Oscillator Tunable up to 18 µm

Andrey A. Boyko,^{1,2,3} Georgi M. Marchev,¹ Valentin Petrov,¹ Valdas Pasiskevicius,⁴ Dmitry B. Kolker,³ Andrius Zukauskas,⁴ Nadezhda Y. Kostyukova^{1,2,3}

¹Max-Born-Institute for Nonlinear Optics and Ultrafast Spectroscopy, 2A Max-Born-Str., D-12489 Berlin, Germany, ²Special Technologies, Ltd., 1/3 Zeljonaja gorka Str., 630060 Novosibirsk, Russia, ³Research Laboratory of Quantum Optics Technology, Novosibirsk State University, 2 Pirogova Str., 630090 Novosibirsk, Russia, ⁴Department of Applied Physics, Royal Institute of Technology, 10691 Stockholm, Sweden, petrov@mbi-berlin.de

Abstract: We report on a AgGaSe₂ optical parametric oscillator (OPO), intracavity pumped by the 1.85- μ m signal pulses of a 1.064- μ m pumped Rb:PPKTP OPO. It operates at 100 Hz with idler tunability from ~8 to 18 μ m.

OCIS codes: (190.4970) Parametric oscillators and amplifiers; (160.4330) Nonlinear optical materials.

1. Introduction

Intracavity pumped optical parametric oscillators (OPOs) offer compact and robust design with higher pump power but cascaded or tandem schemes of this kind for down conversion of laser radiation into the mid-IR spectral range have rarely been realized [1]. The tunability of the second stage based on a non-oxide nonlinear crystal was in general limited and did not exceed 8 μ m in earlier demonstrations with ZnGeP₂ (ZGP) [2,3]. Recently, we investigated a singly-resonant OPO (SRO) based on AgGaSe₂ (AGSe) intracavity pumped at 1.85 μ m by the signal pulses of a Rb:PPKTP doubly-resonant OPO (DRO) which was tunable from 5.8 to 8.3 μ m [4]. Here we extend this approach to an unprecedented for such schemes tuning range of ~8-18 μ m by utilizing a type-II AGSe crystal.

2. Experimental set-up and Rb:PPKTP DRO performance

The set-up is shown in Fig. 1(a). Details on the pump source and the Rb:PPKTP crystal employed in the first stage can be found in [4]. The dichroic mirror DM1 is HR for the pump (P₁) radiation and HT both for signal (S₁) and idler (I₁). The ZnSe input-output coupler (IOC) is HT for P₁, HR for S₁ but not optimized (T=55%) for I₁. DM2 is HR both for the fundamental (1.064 µm) and the second-harmonic (SH) of the pump laser and HT for the spolarized S₁ (96%) and I₁ (91%) waves. DM3 is at 50 mm from the IOC and HR for P₁ but transmits the SH. Thus a double pump pass in the Rb:PPKTP crystal is realized while the parasitic SH generated does not reach the AGSe crystal. The Rb:PPKTP DRO cavity length amounts to 101 mm (arm containing the AGSe crystal) and 88 mm (main idler I₁ beam arm). The cavity length of the AGSe SRO is 60 mm. The ZnSe output coupler (OC) is HR for the AGSe SRO signal (S₂) above 2.3 µm and transmits 76±5% in the 8-15 µm idler (I₂) tuning range.

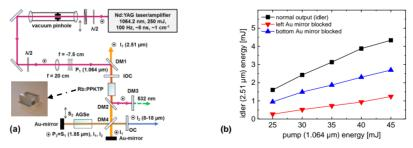


Fig. 1. Schematic of the intracavity pumped, cascaded AGSe OPO (a), and performance of the first stage (idler I₁) without the AGSe crystal (b).

The dichroic, 45° ZnSe mirror DM4 is HR for $S_1=P_2$ but is not optimized near 2.5 µm (I₁), where for spolarization $T \sim 50\%$, and for the S_2 tuning range where for p-polarization $T \sim 75\pm5\%$. It transmits $60\pm10\%$ in the 8-15 µm idler (I₂) tuning range. The performance of the Rb:PPKTP DRO with this cavity is shown in Fig. 1(b). At room temperature the signal S_1 was at 1.85 µm and the idler I₁ - at 2.51 µm. The output behind IOC consists mainly of the idler and is obviously not optimized for this configuration designed for intracavity pumping. Nevertheless, it is seen from the figure that both arms containing the Au-mirrors provide feedback for the idler I₁. The maximum I₁ output energy measured (4.34 mJ) leads to an estimate of 10.7 mJ for the intracavity S_1 energy that will be used for pumping the second AGSe stage, and P_1 (1.064 µm) depletion of 41%. With an extrapolated threshold of ~17 mJ, Fig. 1(b), the total (S_1 and I_1) internal slope efficiency reaches ~66%.

3. Performance of the AGSe SRO at 100 Hz

For long wavelength generation we employed a type-II AGSe sample ($\varphi=0^\circ$, $\theta=51.3^\circ$) which exhibits higher effective nonlinearity, 15-mm long, with an aperture of 5×6 mm². It was AR-coated for S₁=P₂ (*T*=94%) but had also high transmission (*T*>87%) for S₂/I₁. In the I₂ tuning range we measured *T*>65% up to 12 µm, *T*~45% at 15 µm and *T*~5% at 18 µm due to intrinsic phonon absorption. The idler I₂ was extracted after a double pass through the crystal.

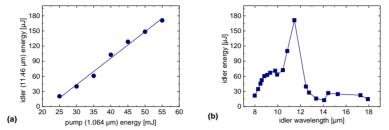


Fig. 2. Idler I₂ energy of the AGSe SRO at 11.46 μ m (normal incidence, θ =51.3°) vs. pump P₁ energy at 1.064 μ m (a), and angle tuning of the AGSe SRO in the mid-IR at a pump energy of 55 mJ at 1.064 μ m (b).

Figure 2(a) shows the input-output characteristics of the cascaded OPO for an idler I_2 wavelength of 11.46 µm. The maximum output energy of 171 µJ obtained is roughly 15 times higher than the energy specified in [2] at the upper wavelength limit of ZGP (8 µm). In terms of average power (17.1 mW) the improvement we have achieved is ~300 times. The angle tuning results for the AGSe SRO are summarized in Fig. 2(b). Below 11.46 µm, where the feedback is enhanced at normal incidence, the behavior is determined by the increasing effective nonlinearity. Beyond 12 µm, the characteristics of the OC (both for S_2 and I_2) and the decreasing crystal transmission play a role.

Figure 3(a) shows the temporal pulse shapes measured. Since the mid-IR pulse measurement at 11.46 μ m was not corrected for the 2-ns rise time of the (HgCdZn)Te detector used it can be concluded that all pulses are shorter than the 8-ns long P₁ (1.064 μ m) pump. One can see the depletion of the P₂ pulse when the AGSe SRO is operating.

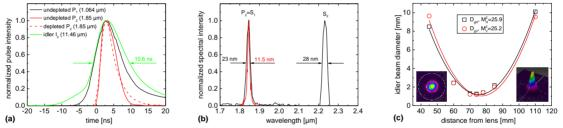


Fig. 3. Temporal shapes of the pump laser pulse at 1.064 μ m (P₁), the P₂=S₁ pulse with and without the AGSe crystal, and the idler I₂ pulse at 11.46 μ m (a). Low resolution spectra of the P₂=S₁ and S₂ pulses (black lines) at maximum power and high resolution spectrum of the P₂=S₁ pulse (red line) (b). M² measurements of the I₂ idler (11.46 μ m) and its 2D and 3D beam profiles at 70 mm from the *f*=50 mm BaF₂ lens (insets) (c).

Figure 3(b) shows the spectra of the pump ($P_2=S_1$) and signal (S_2) pulses of the AGSe SRO. High-resolution spectrometer (InGaAs) was available only at shorter wavelengths yielding a FWHM bandwidth of the $P_2=S_1$ spectrum of 11.5 nm, roughly 2 times narrower than the 25 nm OPO bandwidth acceptance calculated for PPKTP assuming monochromatic pump. This can be explained by spectral narrowing in the Rb:PPKTP OPO. On the other hand, the measured P_2 spectral extent is ~3 times larger than the calculated pump spectral acceptance of the AGSe crystal (4 nm). By convolution of the two spectra (P_2 and S_2) one obtains a spectral bandwidth (FWHM) of 66 cm⁻¹ for the idler I_2 or about 800 nm near 11 µm. Figure 3(c) shows the mid-IR idler beam profiles recorded at 45 mJ pump energy (1.064 µm) and the results of the M² fits by Gaussian diameters evaluated at the 1/e² intensity level.

In conclusion, we studied an intracavity-pumped, cascaded AGSe OPO generating ns pulses in the 8-18 μ m spectral range at 100 Hz with maximum energy of 171 μ J at 11.46 μ m. Optimum idler (I₂) extraction will increase this level to ~350 μ J. Yet higher overall efficiency is expected by improved characteristics of DM4, OC, and IOC.

References:

- 1. V. Petrov, "Frequency down-conversion of solid-state laser sources to the mid-infrared spectral range using non-oxide nonlinear crystals," *Progress Quantum Electron.* 42, 1-106 (2015).
- 2. P. B. Phua, K. S. Lai, R. F. Wu, and T. C. Chong, "Coupled tandem optical parametric oscillator (OPO): an OPO within an OPO," *Opt. Lett.* 23, 1262-1264 (1998).
- 3. R. Wu, K. S. Lai, W.-P. E. Lau, H. F. Wong, Y. L. Lim, K. W. Lim, and L. C. L. Li, "A novel laser integrated with a coupled tandem OPO configuration," Conference on Lasers and Electro-Optics, CLEO 2002, OSA Technical Digest, p. 154, paper CTuD6.
- 4. A. A. Boyko, G. M. Marchev, V. Petrov, V. Pasiskevicius, D. B. Kolker, A. Zukauskas, and N. Y. Kostyukova, "Intracavity-pumped, cascaded mid-IR optical parametric oscillator based on AgGaSe₂," Advanced Solid State Lasers, 4-9 Oct. 2015, Berlin (Germany), paper ATh2A.19.